SMYTH HALL

Evacuation Instructions




IN CASE OF AN EMERGENCY FIRE/GAS LEAK/FLAMMABLE LIQUID SPILL/ETC

- Don't risk self evacuate the building go 200 feet from building
- Sound evacuation alarm pull fire alarm near exit verbally yell fire
- Call University Police at 831-2222, red phone or yellow emergency phone with push button
- Call 911

PERSONAL SAFETY TIPS

- Know where your primary and secondary exits are at all times (memorize your evacuation plan if available)
- Locate emergency equipment before the emergency
- Use a fire extinguisher if trained and necessary—Do not delay evacuation
- Never use elevators to exit
- Feel door and knob with the back of hand to see if it is hot
- · Look for signs of smoke seepage around openings
- If door is hot or smoke seepage is present do the following:
- Seal openings with wet towels, sheets, clothes, etc.
- Open window(s) for ventilation if possible (do not break the glass)
- Re-contact university police and 911(note any special needs)
- Attract attention by yelling, hanging something from the window, etc
- Stay low (crawl) in the room since the best air will be at the lowest point
- If you must exit through a smoke filled room or corridor, the following actions should be taken:
 - Stay as low as possible to the floor (crawl to the nearest exit)
 - Place a wet towel over your mouth and nose
 - Take short breaths
- Keep calm and use common sense
- Never re-enter a burning building to try and save personal possessions!

Gathering Point

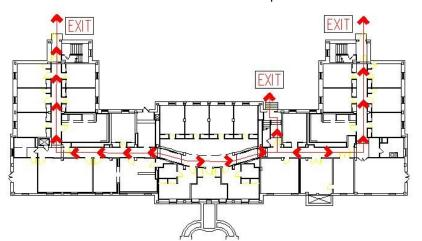


A gathering point has been designated attempting to provide shelter and is a minimum 200 feet from the building. For your building the gathering point is:

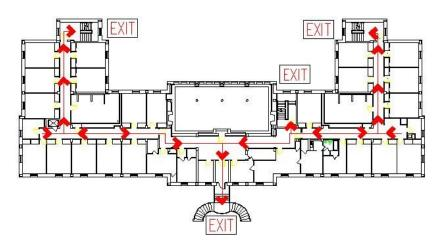
The Green in front of Kent Hall



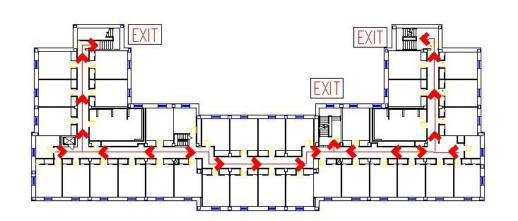
Lower Level Evacuation Map



1st Floor Evacuation Map



2nd - 3rd Floors Evacuation Map



4th Floor Evacuation Map

